

MDT₄X₂F Series Pressure Sensors With SIL₂

SIL2 AND PL'C' RATING WITH LOCAL AND REMOTE REZEROING CAPABILITY



Description

The MDT4X2F Pressure Sensor Series provides special features for critical field applications in high noise surroundings. The utilization of unshielded cables is possible for long distance transmission free of noise interference for the converted process pressure signal 4-20 mA. The MDT4X2F comes equipped with adjustable zero and span side-mounted potentiometers. MDT4X2F Series mA sensors can be rezeroed in two ways: locally via the zero potentiometer, or remotely via shorting two pins together (contact closure). Optional thermocouple or RTD configurations are available to provide melt temperature.

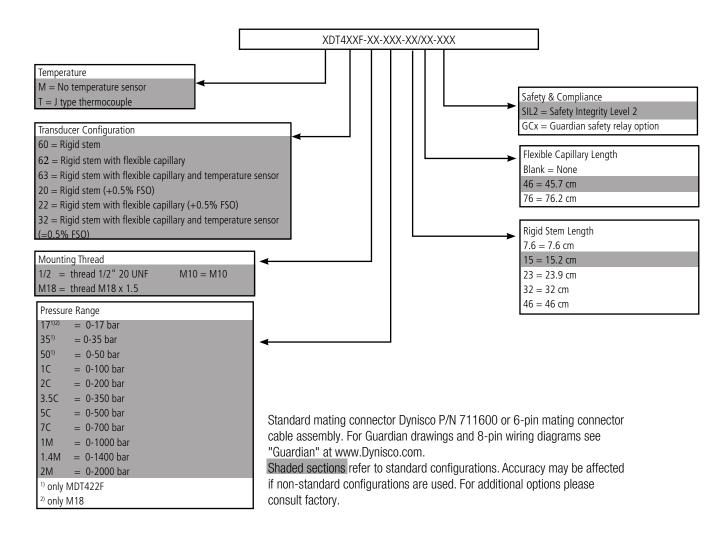
Features

- Simple unshielded two-wire cable connection in high noise ambients
- Efficient rezero adjustments can be made locally or remotely to the sensor
- 4-20 mA two-wire signal output
- Installation for media temperatures up to 400°C
- Adjustable zero and span, via side-mounted pots
- Flexible capillary connection between stem with diaphragm and housing
- 3rd-party agency analysis (exidaTM) and self-certified based on FMEDA analysis and internal audit
- Meets Performance Level 'c' as defined by the Machinery Directive (Category 1)
- Meets the following compliance directives, when properly installed and used:
- - SIL2
- Machinery Directive EN ISO 13849-1

Performance Characteristics	
Pressure Range:	0-17 bar to 0-2000 bar
Accuracy:	MDT422F ±0.5% FSO (up to 50 bar ±1% FSO);
Repeatability:	MDT422F ±0.1% FSO (up to 50 bar ±0.2% FSO); MDT462F ±0.2% FSO
Resolution:	Infinite
Maximum Overload (without in"uencing operating data):	2x pressure range for range 1000 and 1400
Burst Pressure:	6x pressure range max. 3000 bar
Material in Contact with Media:	15-5 PH SST (Mat. No. 1.4545) DyMax® coated
Electrical Characteristics	
Confguration:	4-arm Wheatstone bridge strain gage
Internal Shunt Calibration:	80% of full scale ±1%
Output Signal:	2-wire 4-20 mA
Supply Voltage:	12-36 Vdc
Zero Balance:	±1%
Rezero Initiation:	Locally via zero potentiometer, or remotely via short circuit between pins "D" and "F"
Range Calibration 80% FSO:	"Short circuit" between con- nections pins "E" and "F" at the sensor or externally from the control room
Load Resistance:	Maximum 1200* at 36 Vdc Maximum 500* at 24 Vdc
Isolation Resistance:	1000M* at 50 Vdc

Temperature Influence	
Diaphragm:	
Max. Temperature:	400°C
Zero Shift (due to	MDT422F X < 0.2 bar/10°C
temperature change):	MDT462F X < 0.4 bar/10°C
Housing:	
Max. Temperature:	85°C
Zero Shift (due to temperature change):	±0.2% FS0/10°C
Sensitivity Shift (due to temperature change):	MDT422 X ±0.1% f.s.v./10°C up to 50 bar ±0.2% f.s.v./10°C MDT462 X ±0.4% f.s.v./10°C
Approvals & Self Certifications	
CE:	Directive 2004/108/EC
ISO:	ISO 9001:2008 production environment
PL'c':	EN ISO 13849-1 meeting the performance requirements of a safety-related part of a control system for Performance Level 'c' (PL'c') safety system when installed per Category 1
SIL2:	Safety Integrity Level 2

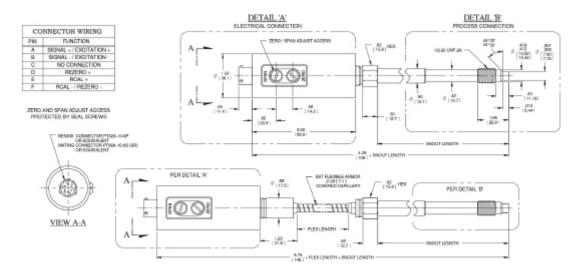
Ordering Guide

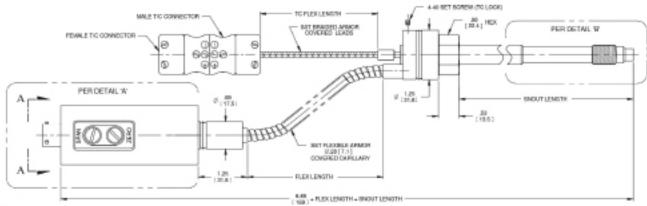


ACCESSORIES

Cleaning Tool Kit, Machining Tool Kit, Guardian (Machinery Directive) Safety Relay—see Guardian Data Sheet for details; NaK Fill; UPR Process Indicator, ATC Process Controller. For additional options please contact the factory.

Dimensions





- NOTES:
- 1. DIMENSIONS ARE IN INCHES [MILLIMETERS].
- 2. DIMENSIONS ARE NOMINAL AND FOR REFERENCE ONLY.
- 3. NOT ALL CONFIGURATIONS & OPTIONS ARE SHOWN, CONSULT FACTORY.

All dimensions are inches (mm) unless otherwise specified.



All dimensions are inches (mm) unless otherwise specified.

© 2016. Dynisco reserves the right to make changes without notice.

Refer to www.dynisco.com for access to Operator Manual and other support documentation.

DSMDT422

Rev: 0429

Dynisco

38 Forge Parkway Franklin, MA 02038 USA Hotline 1-800-Dynisco www.dynisco.com Phone +1 508 541 9400

Fax +1 508 541 6206 Email infoinst@dynisco.com

Dynisco Europe, GmbH

Pfaffenstr. 21 Phone +49 7131 297 0 74078 Hellbronn Fax +49 7131 297 166 Germany Email dyniscoeurope@dynisco.com

Dynisco Shanghai

Building 7A, No. 568 Longpan Rd Malu Jiading, 201801 China Phone +86 21 34074072-819 Toll Free +86 400 728 9117 Fax +86 21 34074025

www.dynisco.com